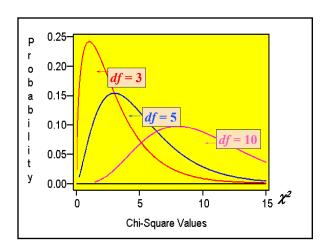


## Characteristics of the Chi-Square Distribution

- The major characteristics of the chisquare distribution are:
  - It is positively skewed
  - It is non-negative
  - It is based on degrees of freedom
  - When the degrees of freedom change a new distribution is created



### Goodness-of-Fit Test: Equal Expected Frequencies

- Let O<sub>i</sub> and E<sub>i</sub> be the observed and expected frequencies respectively for each category.
- $\quad \quad \textbf{$H_0$: there is no difference between Observed and } \\ \text{Expected Frequencies}$
- $lacktriangledown H_a$ : there is a difference between Observed and Expected Frequencies
- The test statistic is:  $\chi^2 = \sum \frac{(O_i E_i)^2}{E_i}$
- The critical value is a chi-square value with (k-1) degrees of freedom, where k is the number of categories

### **EXAMPLE 1**

The following data on absenteeism was collected from a manufacturing plant. At the .01 level of significance, test to determine whether there is a difference in the absence rate by day of the week.

Day	Frequency
Monday	95
Tuesday	65
Wednesday	60
Thursday	80
Friday	100

5

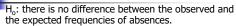


### **EXAMPLE 1** continued

Assume equal expected frequency: (95+65+60+80+100)/5=80

Day	0	E	(O-E)^2/E
Mon	95	80	2.8125
Tues	65	80	2.8125
Wed	60	80	5.0000
Thur	80	80	0.0000
Fri	100	80	5.0000
Total	400	400	15.625

### **EXAMPLE 1** continued




- H<sub>a</sub>: there is a difference between the observed and the expected frequencies of absences.
- Test statistic: chi-square=Σ(O-E)²/E=15.625
- = Decision Rule: reject H $_{\rm 0}$  if test statistic is greater than the critical value of 13.277. (4 df,  $\alpha$ =.01)
- Conclusion: reject H<sub>o</sub> and conclude that there is a difference between the observed and expected frequencies of absences.

,

# Goodness-of-Fit Test: Unequal Expected Frequencies

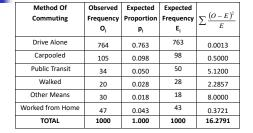
#### **EXAMPLE 2**

- In the 2010 United States census, data was collected on how people get to work -- their method of commuting.
- Suppose you wanted to know if people who live in the San Jose metropolitan area (Santa Clara County) commute with similar proportions as the United States.
- Design and conduct a hypothesis test at the 5% significance level.



Ω

# EXAMPLE 2 continued



### **EXAMPLE 2** continued



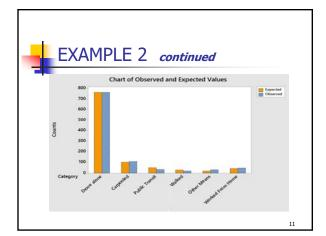
#### Design:

**Ho:**  $p_1=.763$   $p_2=.098$   $p_3=.050$   $p_4=.028$   $p_5=.018$   $p_6=.043$  **Ha:** At least one  $p_i$  is different than what was stated in Ho

- $\alpha = .05$
- Model: Chi-Square Goodness of Fit, df=5
- $H_0$  is rejected if  $\chi^2 > 11.071$
- Data:
- $\chi^2 = 16.2791$ , Reject Ho
- Conclusion:

Workers in Santa Clara County do not have the same frequencies of method of commuting as workers in the entire United States.

10



### **Contingency Table Analysis**



- Contingency table analysis is used to test whether two traits or variables are related.
- Each observation is classified according to two variables.
- The usual hypothesis testing procedure is used.
- The degrees of freedom is equal to: (number of rows-1)(number of columns-1).
- The expected frequency is computed as: Expected Frequency = (row total)(column total)/grand total

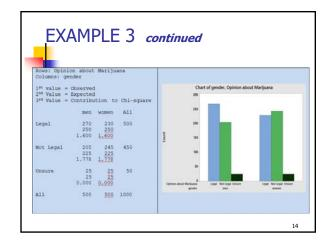


### **EXAMPLE 3**

- In May 2014, Colorado became the first state to legalize the recreational use of marijuana.
- A poll of 1000 adults were classified by gender and their opinion about legalizing marijuana
- At the .05 level of significance, can we conclude that gender and the opinion about legalizing marijuana for recreational use are dependent events?

Marijuana should be	Men	Women	Total
Legal	270	230	500
Not Legal	205	245	450
Unsure	25	25	50
Total	500	500	1000

12





### **EXAMPLE 3** continued

- Design: H<sub>o</sub>: Gender and Opinion are independent.
  H<sub>a</sub>: Gender and Opinion are dependent.
- $\alpha = .05$
- Model: Chi-Square Test for Independence, df=2
- $H_0$  is rejected if  $\chi^2 > 5.99$
- **Data:**  $\chi^2 = 6.756$ , Reject Ho
- **Conclusion:** Gender and opinion are dependent variables. Men are more likely to support legalizing marijuana for recreational use.